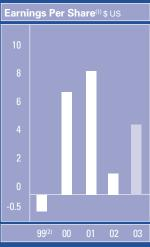
Teekay

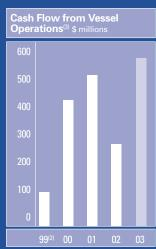
the marine **midstream** company



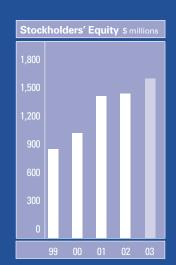
financial highlights



Fiscal Year Ended December 31



Fiscal Year Ended December 31



As at December 31

from vessel operations before depreciation and

(in thousands of U.S. dollars, except per share and per day data, or as otherwise indicated)

	Year Ended December 31, 2003	Year Ended December 31, 2002
Income Statement Data Net voyage revenues Net income	\$ 1,181,439 177,364	\$ 543,872 53,391
Balance Sheet Data Total assets Total stockholders' equity	\$ 3,588,044 1,651,827	\$ 2,723,506 1,421,898
Per Share Data Fully diluted earnings per share Weighted average shares outstanding – diluted (thousands)	\$ 4.35 40,733	\$ 1.33 40,252
Other Financial Data Cash flow from vessel operations* Net debt to capitalization (%) Vessel purchases, gross**	\$ 580,973 39.8 372,433	\$ 268,642 36.4 135,650

^{*} Cash Flow from Vessel Operations represents income from vessel operations before depreciation and amortization expense. See reconciliation on page 23.



Teekay is more than a conventional tanker company.

Our unparalleled network of people, technology, and ships

make us an essential link between upstream oil production and downstream

refining. With the breadth of our services, the quality of our operations and

the strength of our balance sheet, we are an integral part of our customers'

logistics chain. We are the marine midstream company.

Teekay: the marine midstream company p8/9 our marine midstream capabilities p10/11 Chairman's message p12 CEO's report p13/15 tanker market review p16/19 Teekay's fleet p20/21 board of directors p22 reconciliations and forward-looking statements p23 corporate information inside back cover

⁽²⁾ Nine months ended December 31, 1999

^{**} Excludes vessels from the acquisition of Navion AS.








-> midstream

he midstream is the complex network of highly specialized services that link upstream oil and gas production with downstream refining and distribution. Both at sea and on land, the midstream encompasses a wide range of elements, including pipelines, storage, terminals and transportation. The majority of the world's oil and gas – and practically all of today's incremental oil and gas – is produced far from end-user markets. This creates the need for what is perhaps the most challenging aspect of the midstream: marine services and seaborne transportation.



























































Teekay: the marine

midstream

company

ver the past five years, Teekay has steadily expanded the scope of its business to meet the growing needs of its customers.

We have leveraged our core competencies — by entering new areas of activity and adding to the services we offer. We have extended our reach — from being a regional operator to providing a global service. We have expanded our service offering — from operating mainly medium-sized crude oil carriers to offering a full range of cargo

handling services, from floating storage and loading systems, through complex regional shuttle trades and high-volume, long-haul contracts, to ship-to-ship transfer logistics.

What sets us apart is our ability to customize the delivery of these services to suit each customer. Whether they need a standard two-day voyage or a specialized 20-year solution, we meet our customers' marine midstream needs. That is the Teekay difference.

































Teekay Shipping Corporation 2003 Annual Report

our marine midstream capabilities

Teekay's matrix of loading and storage solutions, specialized and conventional tankers, experienced professionals and sophisticated management systems enable us to meet our customers' marine midstream requirements.



The integration of the single point turret mooring system on the FSO Pattini Spirit during vessel conversion

Customized Storage Services: The FSO Pattani Spirit

The Platong oil fields beneath the Gulf of Thailand contain valuable oil and gas reserves. When considering the development of these resources, U.S. oil company Unocal sought a marine partner, with the expertise in offshore projects and operations necessary to deliver safe and reliable storage services.

Unocal chose Teekay for its offshore project management experience and cost effective solution of converting a single-hull tanker into a Floating Storage and Offtake (FSO) unit, to be in service for up to 15 years. We adopted an innovative approach, increasing the vessel's storage capacity without significant cost, by converting its ballast tanks into additional storage space. Also included in this contract was the construction and integration of a single point turret mooring system on the vessel. In addition, we will be responsible for operating and crewing the FSO throughout the contract.

Scheduled to commence operations in April 2004, the FSO Pattani Spirit will be capable of storing up to 850,000 barrels of crude oil.




A depiction of Teekay's network of shuttle tanker movements in the North Sea.

World Leadership: North Sea Offshore Loading Logistics

North Sea offshore oil activities are unlike any other. Faced with some of the toughest logistical challenges in the world, oil production in this region is supported by a series of highly specialized services. A critical component of this logistics chain is the operation of dynamically positioned shuttle tankers, which are capable of loading oil in extreme weather conditions. However, the offshore loading business is not only about shuttle tankers. It is also about sophisticated scheduling systems, dedicated professionals and close partnerships with customers.

As the world leader in offshore loading, Teekay has the size and infrastructure to manage the complex logistics of this business. We have contracts with more than 20 companies that produce oil from a large number of fields in the North Sea, many of which do not require fully dedicated ships. With our fleet of more than 40 shuttle tankers performing over 1,000 liftings annually from these oil fields, we tailor our service to the differing production volumes and loading schedules of each customer.

Our customers rely on us to ensure that oil is lifted on time from their fields, which have limited storage capacity to absorb delays. It is one thing to operate a shuttle tanker, it is quite another to provide the trusted "floating pipeline" to customers.



An illustration of a Teekay shuttle tanker receiving oil from the Ardmore single anchor loading system.

Innovative Solutions: The Ardmore Field

The Argyll oil field, which produced Britain's first North Sea oil in 1975, was shut down in 1992 because it was no longer economically viable. In 2002, the U.K.'s Tuscan Energy developed an ambitious project to breathe new life into the once productive field, since renamed Ardmore. However, Tuscan expected the revived field would have a relatively short lifespan and a fairly low daily production rate, so the success of the project would depend on developing an innovative, fast track, low cost solution capable of withstanding the harsh conditions in the North Sea. As it looked to assemble its team of service providers that would help meet these challenges, Tuscan turned to Teekay to provide the complete export and transportation system.

We successfully delivered an integrated solution to bring oil from the sub-sea flange of the production facility and transport it to shore. This included the design, procurement and installation of two Single Anchor Loading systems; two 1,500-meter eight-inch flow lines; two 120-meter rigid risers; and the provision of two dynamically positioned shuttle tankers.

Thanks in part to the export system provided by Teekay, Tuscan received its first oil from the Ardmore field on schedule in September 2003.



Teekay tanker approaching a loading terminal.

Global Coverage: Teekay's Flexible Transportation Network


Teekay offers its customers an unparalleled, flexible service through its global network of tankers, ranging from Very Large Crude Carriers (VLCCs) to small petroleum product tankers. In doing so, we have established our position as the leader in large-scale contracts in the conventional tanker market.

We are capable of providing regular service anywhere in the world. In some locations only Teekay has the scale and presence to provide such a service on an economical basis. We recently shipped our 100th cargo for a customer, from a loading port located far from shipping lanes, representing the movement of approximately 70 million barrels of crude oil over the past 10 years.

We are capable of helping customers optimize their complex cargo lifting programs and the movements of their ships, globally or within specific regions. We routinely coordinate our fleet scheduling with key customers, providing them with access to our fleet as a virtual extension of their own fleets. In return, these customers offer Teekay preferred access to moving additional cargoes for them, thereby increasing our fleet utilization.

We are capable of carrying customers' cargoes from distant oil platforms in the North Sea all the way to refineries on the Mississippi River through the coordinated use of Teekay's shuttle tankers, VLCCs and Aframax lightering ships. We rely on our scheduling flexibility, our marine expertise and our technology to ensure a seamless process.

Customers can depend on Teekay to deliver high quality, global transportation services.



Chairman's message to shareholders



eekay had another outstanding year in 2003. Our gain in net worth was \$230 million, an increase of 16 percent. It was a year in which we extended our leading position in our industry on many fronts. We achieved an excellent return on our capital, we completed a large acquisition, we entered into important new partnerships, we embarked on an aggressive program of fleet renewal and we expanded our spot fleet.

Our goals at Teekay are straightforward:

- · to consistently deliver higher quality customer service than any other company in our industry, safely and efficiently, using our unmatched global capabilities and systems;
- to invest in our people and systems to differentiate ourselves from our competitors, and to assure enduring performance;
- · to use our balance sheet strength to take advantage of investment opportunities and achieve the lowest cost of capital in our industry; and
- · to achieve favorable short-term returns on capital while pursuing sustainable long-term growth.

We have a dual strategy in pursuing these goals - to maintain and grow our large fleet of conventional spot market vessels, leveraging off our size and market concentration in both the crude oil and petroleum products sectors, while simultaneously building up our portfolio of more specialized fixed-rate, long-term business. Most of our new product offerings in recent years have been in the more technically challenging end of the marine midstream sector - shuttle tankers, floating storage and offtake vessels, and lightering services.

Significant milestones in 2003 included the completion of our acquisition of Navion AS; our new partnership with Skaugen PetroTrans, which marked our entrance into the strategically important lightering business; our fleet renewal program, which reduced the average age of our spot fleet to only seven years; and our continued growth in all conventional tanker sectors through an active in-chartering program of shorterterm operating leases to supplement our owned fleet. We also announced our intention to enter the gas shipping business as part of our strategy to cater to all aspects of our customers' logistics chain and we followed up on this plan in March of 2004 with our agreement to

acquire Naviera F. Tapias S.A., whose fleet includes four liquefied natural gas carriers.

We have assiduously pursued our goals over the past five years and I believe that today we have size, scale and sustainable profitability unparalleled in the bulk shipping industry. In a highly fragmented industry, Teekay now carries more than 10 percent of the world's seaborne oil. This is the platform from which we expect to continue our ambitious growth and innovation as the world's leading marine midstream company. I believe that our best years lie ahead!

I want to take this opportunity to thank Morris Feder, who retired from the Board of Directors in late 2003, for his 10 years of exemplary service to Teekay, and welcome his successor, Tore Sandvold.

I commend our employees around the world, at sea and ashore, for an outstanding job in 2003, and thank our customers, partners and shareholders for their continuing support.

C. Sean Day

Chairman of the Board

CEO's report to shareholders



Biorn Moller, President and CEO

am pleased to report that 2003 was a very successful year for Teekay Shipping. The company produced excellent financial results as our growth strategy of recent years continued to pay off during one of the strongest tanker markets on record. We strengthened our company's financial future through profitable investments in existing business areas, as well as through expansion into a number of new areas. And we continued to differentiate our company through the broad range of integrated services we offer our customers as part of our marine midstream concept.

Our 2003 net income was \$177.4 million, or \$4.35 per share, compared with \$53.4 million, or \$1.33 per share, in 2002. The 2003 results were net of \$118.3 million, or \$2.91 per share, of vessel write-downs and other charges. 2003 produced record cash flow from vessel operations of \$581.0 million, compared to \$268.6 million in 2002.

Teekay's business is divided into two main segments: our Spot Tanker Segment, in which our premier fleet of approximately 85 tankers trade at market-related rates within our large network of repeat contracts and business relationships with major customers; and our Fixed-Rate Segment, which consists of a large portfolio of long-term contracts that provide stable cash flows through the shipping cycle.

In 2003 our Spot Tanker Segment produced strong results with cash flow from vessel operations increasing to \$391.1 million, up from \$172.8 million in 2002. Through the acquisition of Navion AS, which closed at the end of the first quarter of 2003, and a number of well-timed vessel in-charters during the first half of 2003, the number of tankers in our spot trading fleet increased from an average of 70 vessels in 2002 to an average fleet size of 85 vessels in 2003. The timing of this increase could hardly have been better as spot tanker rates increased to near-record levels in 2003, with Teekay's Aframax fleet averaging \$24,900 per calendar ship day.

We expect the tanker market to remain finely balanced for several more years, so we are investing in new ships for our spot fleet and have 12 newbuilding Aframaxes due to deliver over the next three years. These ships were ordered at prices substantially below today's levels, providing us with a relative cost advantage. During 2003, we acquired a 50-percent stake in Skaugen PetroTrans, the world's leading shipto-ship transfer company. This acquisition allows us to further extend our reach into our customers'

Our Fixed-Rate Segment continued its growth in 2003 with cash flow from vessel operations increasing to \$189.9 million, compared to \$95.8 million in 2002. The largest single factor in this increase was the addition of Navion's large shuttle tanker operations during the second quarter of the year. In addition, a number of previously concluded projects came on-stream during the year: the delivery of four Suezmax tankers destined for our North Sea and Brazilian shuttle

continued on page 14



continued from page 13

activities; the delivery of five new tankers on 12-year charters to ConocoPhillips; and the completion of an export solution for the Ardmore oil field, involving two shuttle tankers and related mooring systems. And new projects signed during the course of the year will further enhance our Fixed-Rate Segment upon their delivery in 2004. These include two additional 13-year Suezmax shuttle tanker contracts in Brazil and a 10-year contract with Unocal for a converted Teekay tanker to provide floating storage on a new oil field in Thailand.

From modest beginnings in 1998, our Fixed-Rate Segment, based on contracts secured through 2003, is expected to reach annualized cash flow from vessel operations of approximately \$285 million by the fourth quarter of 2004. With an average remaining contract length of over seven years, we expect these stable cash flows to extend through the shipping cycles. In 2003, the growth in this stable revenue stream led to Teekay increasing its quarterly dividend payments for the first time since becoming a public company in 1995.

A critical factor in the success of our business is the continued trust of our customers in the quality of our fleet, our operations and our service. We devote great efforts to ensuring that we continue to earn this trust. In 2003, these efforts included fleet renewal, new quality systems and a streamlining of our organizational structure.

Through the addition of new ships and the sale of 16 older single-hulled ships, we reduced the average age of our fleet from 10 years at the end of 2002 to seven years at the end of 2003 (including newbuildings). We continued to make large investments in future organic fleet growth, with new ships worth more than \$1 billion expected to join our fleet over the next four years.

During the year, we further consolidated our position as a quality leader with some of the most advanced management systems in our industry. We became the first shipping company to achieve certification for a fully integrated management system, covering quality (ISO 9001), environment (ISO 14001), occupational health and safety (OSHAS 18000) and

the ISM code. We also maintained our focus on operational performance and on our trend of steadily improving safety statistics, consistently earning top ratings from customers and regulatory bodies alike.

To maintain our focus on customer service as our business continues to grow, we reorganized our company in 2003 into four business units: Teekay Tanker Services, focusing on our conventional tanker business; Teekay Navion Shuttle Tankers, focusing on our shuttle tanker business in the North Sea and elsewhere; Teekay Gas and Offshore, focusing on liquefied natural gas (LNG) transportation and floating storage solutions; and Teekay Marine Services, focusing on the marine and technical operations of our fleet.

In March 2004, we commenced an exciting new chapter in our business. We agreed to acquire Naviera F. Tapias S.A., Spain's largest provider of seaborne energy transportation, for \$810 million in cash and assumed debt plus \$540 million in newbuilding commitments. The transaction is scheduled to close during the second

quarter of 2004. With its fleet of two recently delivered LNG carriers, plus two due for delivery later this year, Tapias will provide us with a growth platform in LNG, the fastest growing sector of seaborne energy transportation. In addition, Tapias' fleet of nine modern conventional Suezmax tankers, including three newbuildings on order, will extend our leading position in the oil shipping market. With the majority of Tapias' ships on long-term, fixed-rate charters, we anticipate the acquisition will further increase our annualized cash flow from vessel operations in our Fixed-Rate Segment from \$285 million to approximately \$400 million by the end of 2004. Because these long-term, stable cash flows are more than sufficient to cover the debt financing in Tapias, the acquisition is expected to have only limited impact on Teekay's liquidity. Furthermore, we are entering into a new joint venture with the shareholders of Tapias, which is expected to provide us with further opportunities in the fast growing Spanish energy import market.

We believe that Teekay's future is bright. Today, we are positioned as the preferred provider of marine services to the oil industry. Our large fixed-rate contract portfolio will provide us with a solid base of stable cash flows, while the considerable operating leverage of our spot fleet will allow us to capitalize on the continued strength of the tanker market. And our strong balance sheet will allow us to pursue our disciplined growth strategy whenever attractive opportunities arise.

Looking back, 2003 was an exciting year for Teekay. We grew our business by almost 50 percent and delivered strong operational results. We successfully integrated new businesses, developed innovative services and restructured our organization, all while maintaining the highest standards of fleet operation in the industry. These achievements were the result of the outstanding effort and dedication of our staff, on board our ships and in our offices around the world. It is the entrepreneurial spirit of

this talented team and their capacity to successfully manage change that lies at the heart of what makes Teekay truly different.

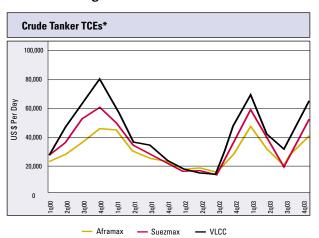
I thank our customers for trusting us with their business and I thank our shareholders for their continued support of Teekay.

Bjorn MollerPresident and CEO

Bordydyn.

tanker market review

Tanker Freight Market



Source: CRS

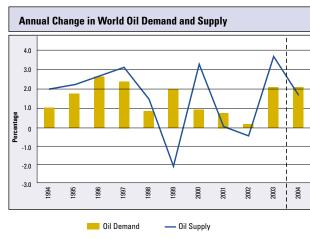
Crude Tanker Freight Market

- · The spot tanker market strengthened significantly in 2003 rising to the highest level since 2000.
- The strength in the tanker market during 2003 was attributable to strong tanker demand and restrained fleet growth.
- During the first half of 2003, short-term factors such as the Prestige incident, cautionary stockbuilding ahead of the war in Iraq, and production disruptions in Venezuela provided a boost to tanker freight rates.
- Strong global economic growth drove up world oil demand in the second half of the year, leading to a significant increase in tanker demand.

Product Tanker Freight Market

- Product tanker freight rates rose above 2002 levels but were not as high as the last peak experienced during 2001.
- Product tanker demand rose by 3.5 percent while the world fleet size remained relatively unchanged.
- · A decline in product imports into Japan and South Korea had a negative effect on Large Range (LR) tanker rates in the Far East. Demand for petrochemical feedstock in both countries remained stagnant.
- · Medium Range (MR) tanker Time-Charter Equivalent rates rose to within \$1,000 per day of the 2001 peak. Demand within this sector was boosted by rising product imports into China and the United States.





Source: IEA, analysts' average

World Oil Demand and Supply

- · According to the International Energy Agency (IEA), global oil demand grew by 2.1 percent in 2003, the fastest growth rate in the past six years. China and the United States accounted for most of the growth in global oil demand.
- Global oil production rose by 3.7 percent over the previous year to 79.3 million barrels per day (mb/d). Tonne-mile intensive OPEC production rose by 1.9 mb/d while non-OPEC production gains accounted for the remaining 0.9 mb/d.
- · According to industry analysts, overall tanker demand grew at an annual rate of over 7.0 percent during 2003.


Annual Oil Demand Growth in China

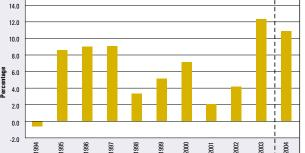
- China's oil demand grew by 0.6 mb/d (or 12.2 percent) in 2003 over 2002. China accounted for almost 40 percent of global oil demand growth in 2003 and is expected again to be a major factor in 2004.
- · The rise in oil consumption was attributable to growth in automobile sales coupled with rising demand from the industrial, construction and agricultural sectors.
- 0.4 mb/d and 0.2 mb/d, respectively, over 2002 as domestic production remained stagnant. Constraints in refining infrastructure led to an increase in petroleum product imports.
- percent to 6.1 mb/d during 2004, making China the second largest oil consumer in the world, after the United States.

Teekay Shipping Corporation 2003 Annual Report



- During 2003, China's crude oil and product imports rose by
- The IEA forecasts that China's oil demand will rise by 10.9





Source: IEA

Product Tanker TCEs*

80,000

60,000

40,000

€ 50,000

continued on page 18

1900 2900 3900 1901 1901 1902 2902 2902 2902 2903 3903 3903 3903

- LR II AG-Japan

Source: CRS

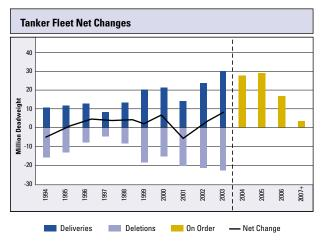
- Medium Range Average - LR I AG-Japan

^{*} TCE - Time-Charter Equivalent

tanker market review (continued)

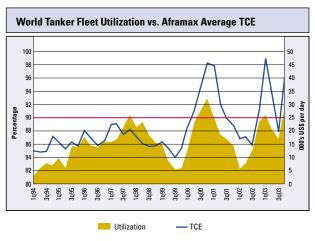
continued from page 17

Tanker Supply



Source: CRS

Market Outlook



Source: Platou/CRS

Tanker Fleet Net Changes

- The world tanker fleet rose to 317.0 million deadweight tonnes (mdwt) in 2003, up by 3.1 percent from end of 2002. The increase was partially offset by Oil/Bulk/Ore carriers (OBOs) switching from oil trade to more lucrative dry bulk trades.
- New deliveries rose to 30.5 mdwt from 23.6 mdwt in 2002. Despite strong freight market conditions, deletions in 2003 (at 22.0 mdwt) rose to the highest level since the early 1980s.
- Strong freight markets led to renewed interest in new orders for tankers as the tanker orderbook rose to 77.7 mdwt at the end of 2003, from 59.4 mdwt at the end of 2002. There is minimal near-term impact of new ordering as the lead-time at shipyards is now over three years.
- The 27.8 mdwt in new deliveries scheduled for 2004 and the 7.6 mdwt in first quarter of 2005 are expected to be largely offset by the recent International Maritime Organization regulations, which are expected to phase out 10 percent of the existing world tanker fleet, or 32 mdwt, by April 2005.

Conclusion and Outlook

- Considering inefficiencies, such as partial loading and technical maintenance periods, 90 percent utilization is considered full use of the world's tanker fleet. This correlates closely to the spikes observed in earnings when utilization reaches 90 percent or higher.
- Strong global economic growth led by China and the United States is expected to result in above average growth in global oil consumption during 2004. The 2.1 percent increase in oil demand forecast by the IEA should typically lead to a 3.5 - 4.0 percent increase in tanker demand. Other potential short-term factors could provide a further positive effect.
- The inflow of new tonnage into the world tanker fleet looks likely to be largely offset by mandated tanker scrapping and further switching over of OBOs to dry bulk trades.
- Considering the high tanker utilization observed in 2003, the
 expected demand growth and the restricted net inflow of tonnage,
 the equation between tanker demand and supply for the next
 couple of years is likely to be finely balanced, thus setting the stage
 for continued strong tanker freight markets.

Newly Adopted IMO Regulations

On December 9, 2003 the International Maritime Organization (IMO), the global maritime regulatory body, announced regulations accelerating the phase-out of single-hull tankers. These regulations have been adopted in response to the *Prestige* incident at the end of 2002, which led to an increase in focus on older, single-hull tankers. The new regulations are scheduled to come into effect on April 5, 2005 imposing a more rigorous inspection regime for older tankers and banning the carriage of heavy oils on single-hull tankers. A majority of the non double-hull tanker fleet will be phased-out by 2010 as a result of the regulations.

The immediate effect is that approximately 32 million deadweight tonnes (mdwt), or 10 percent, of the existing world tanker fleet is expected to be banned from worldwide trading when the regulations come into force on April 5, 2005. This could lead to an increase in scrapping activity in 2004 if affected tonnage is sold for demolition ahead of the mandated phase-out date. A further 87 mdwt, or 27 percent, of the world tanker fleet is expected to be excluded from the majority of oil tanker trades by 2010.

The accelerated phase-out schedule could lead to increased commercial discrimination against older non double-hull tonnage, thus maintaining the tight balance between supply and demand.

Teekay's fleet



As at March 1, 2004		Number of Vessels				
Spot Tanker Segment	Owned	Chartered-in Vessels	Newbuildings on Order	Total		
Very Large Crude Carriers	1	2	_	3		
Suezmax Tankers	1	5	_	6		
Aframax Tankers	43	15	12	70		
Large Product Tankers	_	5	_	5		
Small Product Tankers	_	10	_	10		
Total Spot Tanker Segment Fleet	45	37	12	94		
Fixed-Rate Segment						
Shuttle Tankers	29	13	1	43	T	
Conventional Tankers	8	_	2	10		
Floating Storage & Offtake Units	3	_	_	3	T	
LPG/Methanol Carriers	1	1	_	2		
Total Fixed-Rate Segment Fleet	41	14	3	58		
TOTAL FLEET	86	51	15	152		

Visit the Investor Centre at **www.teekay.com** for updates to Teekay's fleet.

board of directors



Back row (left to right) Axel Karlshoej Chairman Emeritus Bruce C. Bell

Eileen A. Merciei

Tore I. Sandvold

Biorn Moller President and CEO

Front row

(left to right)

Dr. lan D. Blackburne

C. Sean Day Chairman of the Board

Thomas Kuo-Yuen Hsu

Leif O. Höeah

board committees

Audit Committee

Eileen A. Mercier (Chair) Leif O. Höeah Tore I. Sandvold

Compensation Committee

Axel Karlshoej (Chair) Dr. Ian D. Blackburne Thomas Kuo-Yuen Hsu

Nominating and Governance Committee

C. Sean Day (Chair) Bruce C. Bell Fileen A. Mercier

reconciliations

Cash flow from vessel operations represents income from vessel operations before depreciation and amortization expense. Cash flow from vessel operations is included because such data is used by certain investors to measure a company's financial

performance. Cash flow from vessel operations is not required by accounting principles generally accepted in the United States and should not be considered as an alternative to net income or any other indicator of the Company's performance required by

accounting principles generally accepted in the United States.

The following tables reconcile the Company's income from vessel operations with cash flow from vessel operations:

	Nine Months Ended December 31, 1999	Year Ended December 31, 2000	Year Ended December 31, 2001	Year Ended December 31, 2002	Year Ended December 31, 2003
Actual					
Income from vessel operations	23,572	327,675	383,463	119,346	389,736
Depreciation and amortization	68,299	100,153	136,283	149,296	191,237
Cash flow from vessel operations	91,871	427,828	519,746	268,642	580,973

	Year Ended December 31, 2004* (incl. Tapias)	Year Ended December 31, 2004* (excl. Tapias)
Projection		
Income from vessel operations	280,000	195,000
Depreciation and amortization	120,000	90,000
Cash flow from vessel operations	400,000	285,000

^{*}Projected annualized results at the end of 2004.

	Fixed-Rate Segment	Year Ended December 31, 2 Spot Tanker Segment		Fixed-Rate Segment	Year Ended December 31, 20 Spot Tanker Segment	003 Total
Actual						
Income from vessel operations	51,938	67,408	119,346	105,007	284,729	389,736
Depreciation and amortization	43,889	105,407	149,296	84,863	106,374	191,237
Cash flow from vessel operations	95,827	172,815	268,642	189,870	391,103	580,973

forward-looking statements

This Annual Report contains forward-looking statements (as defined in Section 21E of the Securities Exchange Act of 1934, as amended) which reflect management's current views with respect to certain future events and performance, including statements regarding the Company's growth prospects and strategy; tanker market fundamentals, including the balance of supply and demand in the tanker market, and spot tanker charter rates; non-OPEC and OPEC production; anticipated annualized cash flow from vessel operations from the Company's fixed-rate segment by the end of 2004; the impact of the Tapias acquisition on Teekay's liquidity and future cash flow from vessel operations and strategic position; the financing requirements for the Tapias acquisition; the closing of the Tapias acquisition; the growth prospects of the LNG shipping sector and the joint venture with Tapias' shareholders; growth of Teekay's fleet; newbuilding delivery dates and the

commencement of service under long-term contracts; and applicable industry regulations and their effect on the size of the world tanker fleet. The following factors are among those that could cause actual results to differ materially from the forward-looking statements, which involve risks and uncertainties, and that should be considered in evaluating any such statement: changes in production of or demand for oil, petroleum products and LNG, either generally or in particular regions; greater or less than anticipated levels of tanker newbuilding orders or greater or less than anticipated rates of tanker scrapping; changes in trading patterns significantly impacting overall tanker tonnage requirements; changes in applicable industry laws and regulations and the timing of implementation of new laws and regulations; changes in the typical seasonal variations in tanker charter rates; changes in the offshore

production of oil; the potential failure to close the Tapias transaction; potential inability of Teekay to integrate Tapias successfully; the potential for early termination of long-term contracts and inability of the Company to renew or replace long-term contracts; potential breach of the newbuilding contracts by any of the parties, or potential delays or non-delivery of the newbuildings; the Company's future capital expenditure requirements; and other factors discussed in Teekay's filings from time to time with the SEC, including its Report on Form 20-F for the fiscal year ended December 31, 2003. The Company expressly disclaims any obligation or undertaking to release publicly any updates or revisions to any forward-looking statements contained herein to reflect any change in the Company's expectations with respect thereto or any change in events, conditions or circumstances on which any such statement is based.



corporate information

TK House

Bayside Executive Park
West Bay Street & Blake Road
P.O. Box AP-59212
Nassau, The Bahamas

Stock Transfer Agent and Registrar

The Bank of New York
101 Barclay Street, 11 West
P.O. Box 11258
Church Street Station
New York, New York 10286

Tel: 1-800-524-4458

Share Price Information

The following table sets forth on a per share basis the high and low sales prices for consolidated trading in the Company's common shares on the New York Stock Exchange for each quarter during the 12 months ended December 31, 2003:

Quarter Ended	High	Low	Dividends Declared (Per Share)
Mar. 31, 2003	\$43.16	\$35.71	\$0.215
Jun. 30, 2003	\$43.67	\$36.25	\$0.215
Sept. 30, 2003	\$47.25	\$41.95	\$0.215
Dec. 31, 2003	\$57.35	\$41.91	\$0.25

Stock Exchange Listing

New York Stock Exchange

Symbol: TK

There were 40,611,975 million shares outstanding at December 31, 2003.

Investor Relations

Additional copies of the Company's Annual Report are available by writing or calling to:

Teekay Shipping (Canada) Ltd.,

Investor Relations

Suite 2000 Bentall 5

550 Burrard Street

Vancouver, BC

Canada V6C 2K2

Tel: +1 (604) 844 6654

Fax: +1 (604) 681 3011

E-mail: investor.relations@teekay.com

Web site: www.teekay.com



